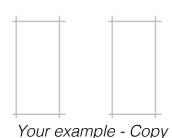
Form Drawing #1

Example























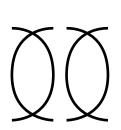
YFS or

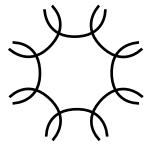
1. Self evaluate your forms. Did you make your form as accuratly as YOU were able to?


2. Where would you find this form in nature? For example this form looks like _____

NO

- 3. On the back of the paper create a design only using the form shown above. Be inspired by the ideas below, but be creative to make up your own combinations of the form.

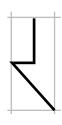


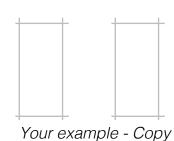




Form Drawing #2

Example



















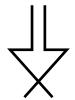




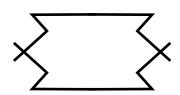
2. Where would you find this form in nature? For example this form looks like	_
---	---



3. On the back of the paper create a design only using the form shown above. Be inspired by the ideas below, but be creative to make up your own combinations of the form.



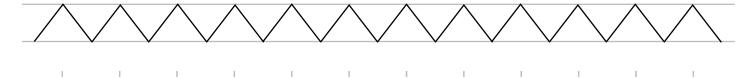




Name_______Date_______Per._____

Form Drawing #3

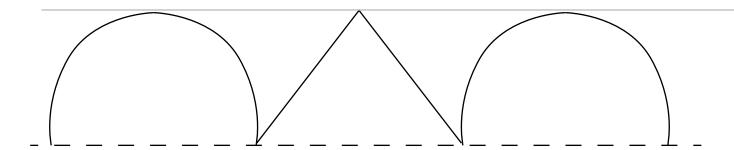
Example



Your example - Copy Example



Your example - Copy Example



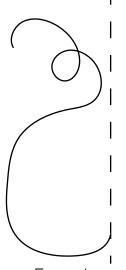
Finish the bottom of the design



1. On the back of this paper create your own mirrored form design. Add color.

Form Drawing #4

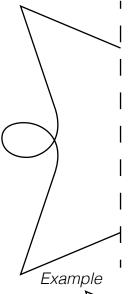
1. Draw the mirror reflection. Add color.



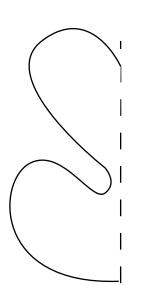
Example

mirror reflection сору



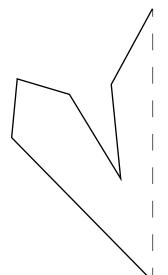


mirror reflection сору



Example

mirror reflection сору



Example

mirror reflection сору



